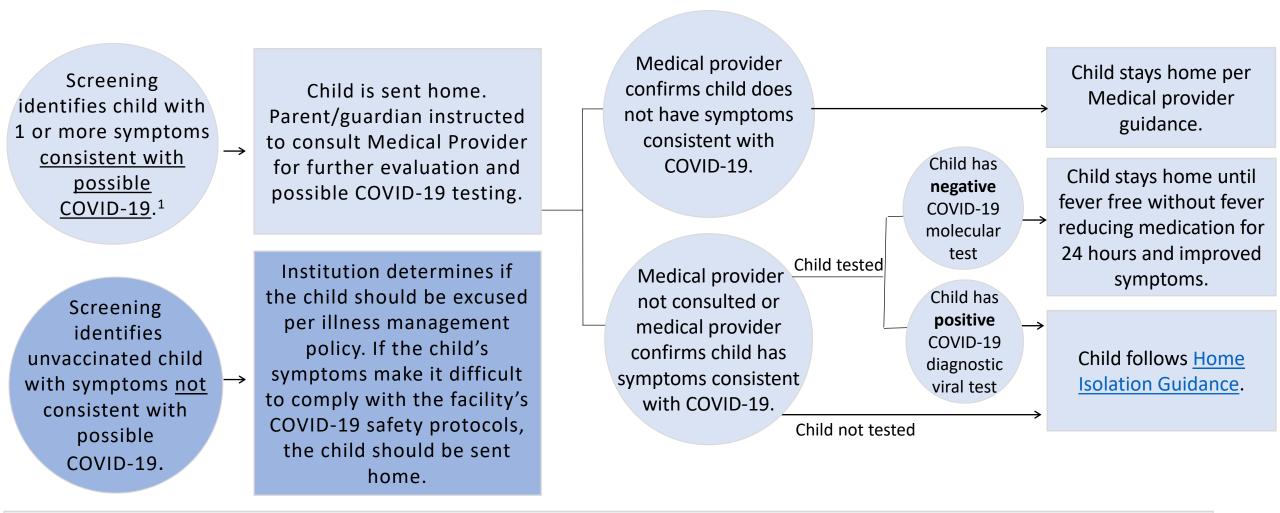
Decision Pathways for Symptoms and Exposures in Early Care and Education Centers and TK-12 Schools

Los Angeles County Department of Public Health Updated: 8/31/2021 **Decision Pathways for** *Children* **with Symptoms**

Decision Pathways for Children with Symptoms Prior to Entry¹ into an Educational Institution, regardless of vaccination status

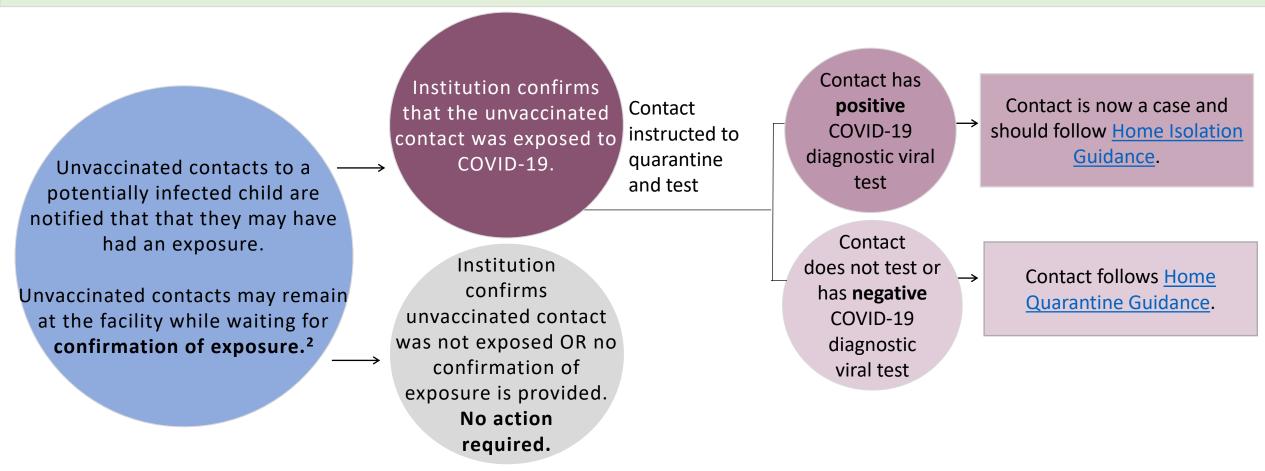
¹If child becomes unwell at the facility, place child in an isolation area (physically distant from attendant, ideally outdoors) and follow decision pathways described below.



¹Symptoms consistent with possible COVID-19 infection in children include: fever ≥ 100.4°F; <u>new</u> cough (different from baseline); diarrhea or vomiting. If the child's symptoms are not consistent with possible COVID-19 but there is still concern, evaluation of the child by a medical provider is recommended.

Decision Pathways for Unvaccinated Contacts to a Potentially Infected Child¹ at an Educational Institution

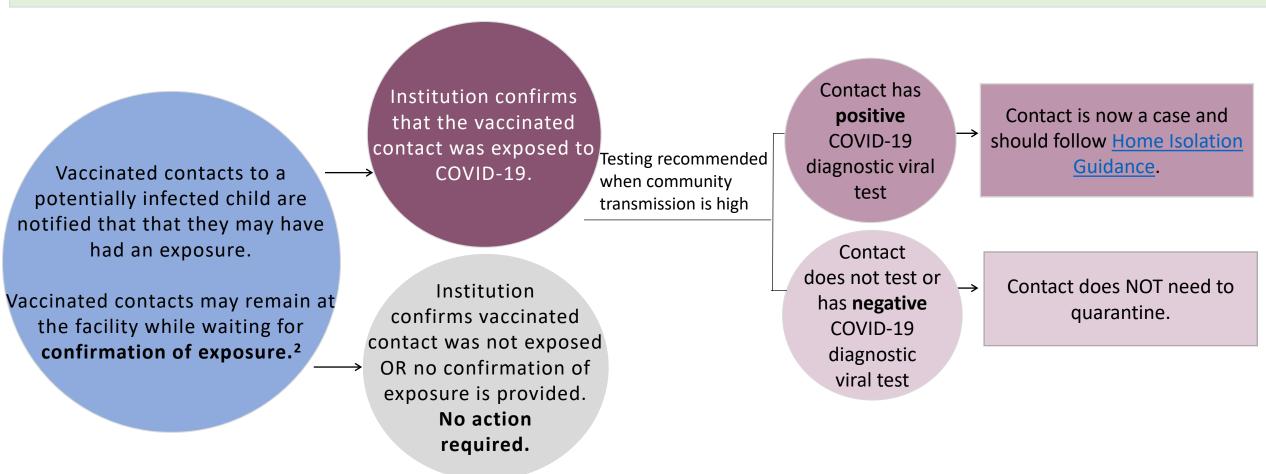
¹A **potentially infected child** is a child with \geq 1 symptoms consistent with possible COVID-19. Close **contacts of a potentially infected child** are persons at the facility who were within 6 feet for \geq 15 minutes over a 24-hour period with a potentially infected child <u>OR</u> had direct contact with bodily fluids/secretions from a potentially infected child.



²Exposure is confirmed for a close contact to a potentially infected child if the site receives notification that the potentially infected child had a positive COVID-19 diagnostic viral test <u>OR</u> received a COVID-19 diagnosis from a medical provider.

Decision Pathways for <u>Fully Vaccinated</u> Contacts to a Potentially Infected Child¹ at an Educational Institution

¹A **potentially infected child** is a child with ≥ 1 symptoms consistent with possible COVID-19. Close **contacts of a potentially infected child** are persons at the facility who were within 6 feet for ≥ 15 minutes over a 24-hour period with a potentially infected child \overline{OR} had direct contact with bodily fluids/secretions from a potentially infected child.

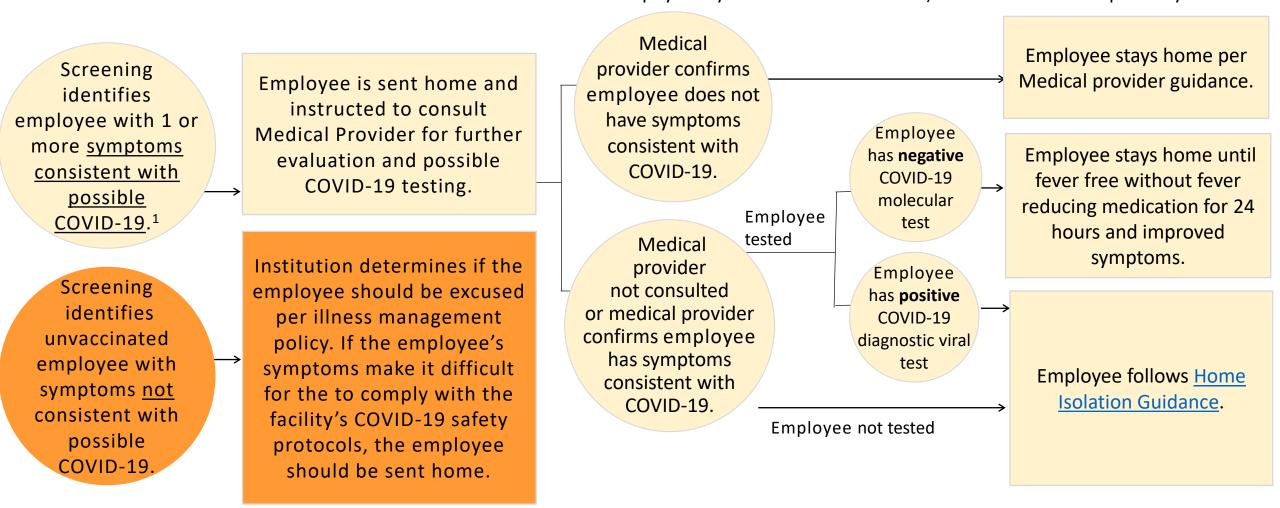


²Exposure is confirmed for a close contact to a potentially infected child if the site receives notification that the potentially infected child had a positive COVID-19 diagnostic viral test <u>OR</u> received a COVID-19 diagnosis from a medical provider.

Decision Pathways for *Employees* with Symptoms

Decision Pathways for Unvaccinated Employees with Symptoms Prior to Entry¹ into an Educational Institution, regardless of vaccination status

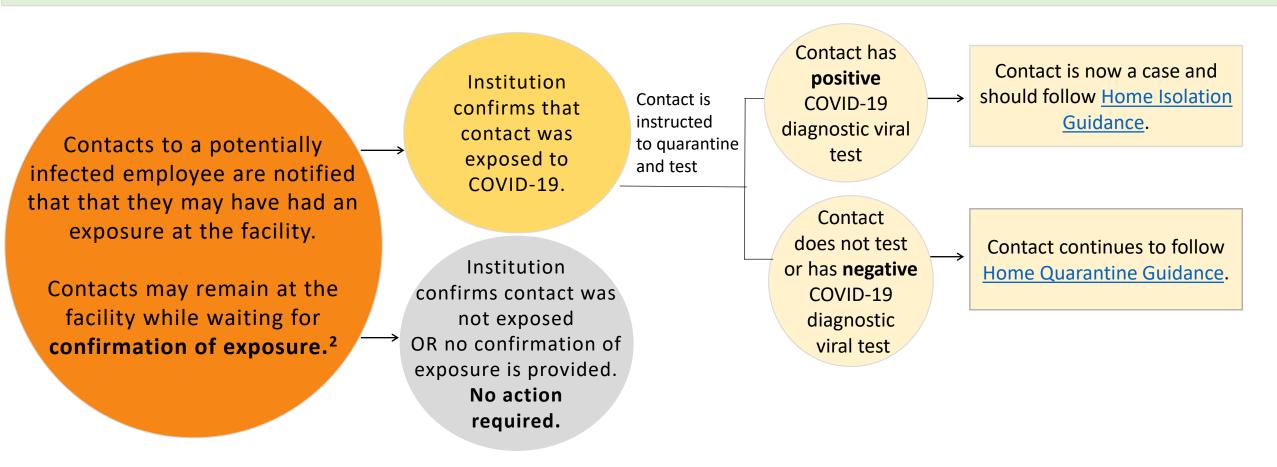
¹If employee becomes unwell at the facility, place employee in an isolation area (ideally outdoors, physically distant from attendant) and follow decision pathways below.



¹Symptoms associated with possible COVID-19 in adults: fever ≥ 100.4° or feeling feverish (chills, sweating); cough; shortness of breath; new loss of taste or smell; fatigue; runny or stuffy nose; muscle or body aches; headache; sore throat; nausea or vomiting; diarrhea. If the symptoms are not listed but there is still concern, additional evaluation by a medical provider is recommended.

Decision Pathways for Unvaccinated Contacts to a Potentially Infected Employee¹ at an Educational Institution

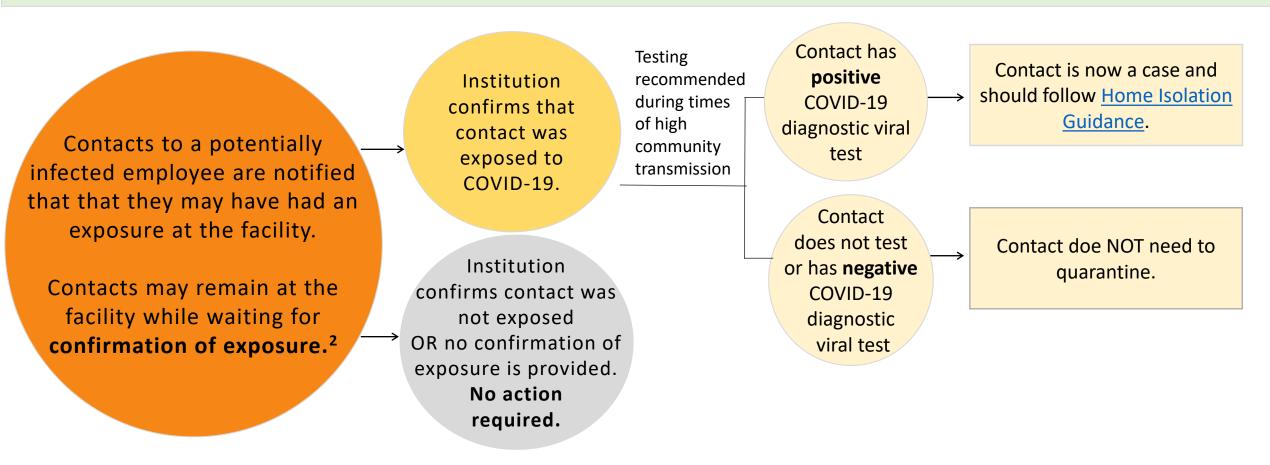
¹A potentially infected employee is an employee with ≥ 1 symptoms consistent with possible COVID-19. Close contacts of a potentially infected employee are persons at the facility who were within 6 feet for ≥ 15 minutes over a 24-hour period with a potentially infected employee \overline{OR} had direct contact with bodily fluids/secretions from a potentially infected employee.



Exposure is confirmed for a close contact to a potentially infected employee if the site receives notification that the potentially infected employee had a positive COVID-19 diagnostic viral test <u>OR</u> received a COVID-19 diagnosis from a medical provider.

Decision Pathways for <u>Fully Vaccinated</u> Contacts to a Potentially Infected Employee¹ at an Educational Institution

¹A potentially infected employee is an employee with ≥ 1 symptoms consistent with possible COVID-19. Close contacts of a potentially infected employee are persons at the facility who were within 6 feet for ≥ 15 minutes over a 24-hour period with a potentially infected employee \overline{OR} had direct contact with bodily fluids/secretions from a potentially infected employee.



²Exposure is confirmed for a close contact to a potentially infected employee if the site receives notification that the potentially infected employee had a positive COVID-19 diagnostic viral test <u>OR</u> received a COVID-19 diagnosis from a medical provider.



<u>Identifying Exposures On Campus - Close Contacts to a Confirmed Case</u>

A **close contact** is a person who has been exposed to someone diagnosed with COVID-19 during the infectious period* if **at least one** of the following has occurred:

The person was within 6 feet of someone with COVID-19 for a total of 15 minutes or more over a 24-hour period;

OR

- The person had unprotected contact with body fluids and/or secretions from someone with COVID-19. For example, they were coughed or sneezed on, they shared a drinking cup or eating utensils, they kissed, or they provided care to the infected person without wearing the right protective equipment.
- A person is considered to be **infectious** and able to spread the virus to others from 2 days <u>before</u> symptoms first started until the isolation period ends (i.e. 10 days have passed since symptoms first started AND no fever for at least 24 hours AND symptoms improve); OR, if symptoms never develop, from 2 days <u>before</u> their positive test was taken until 10 days after that test was taken.

Monitor for symptoms until Day 14

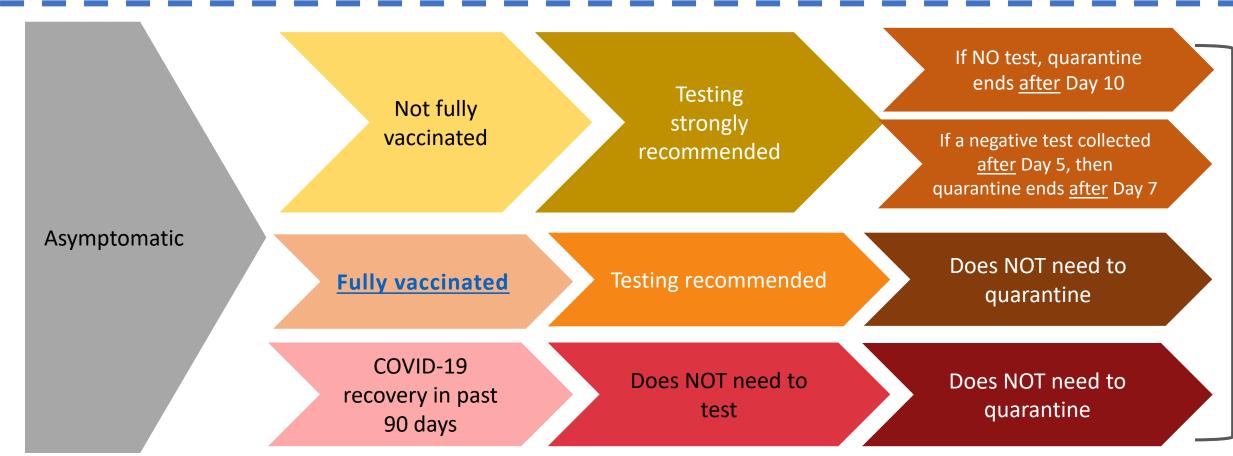
For Exposed Children*: *How long for quarantine?*

Symptomatic

Regardless of vaccination status

Consult with medical provider for further evaluation

Follow exclusion guidance per DPH's Decision Pathways for Children with Symptoms (see page 3)



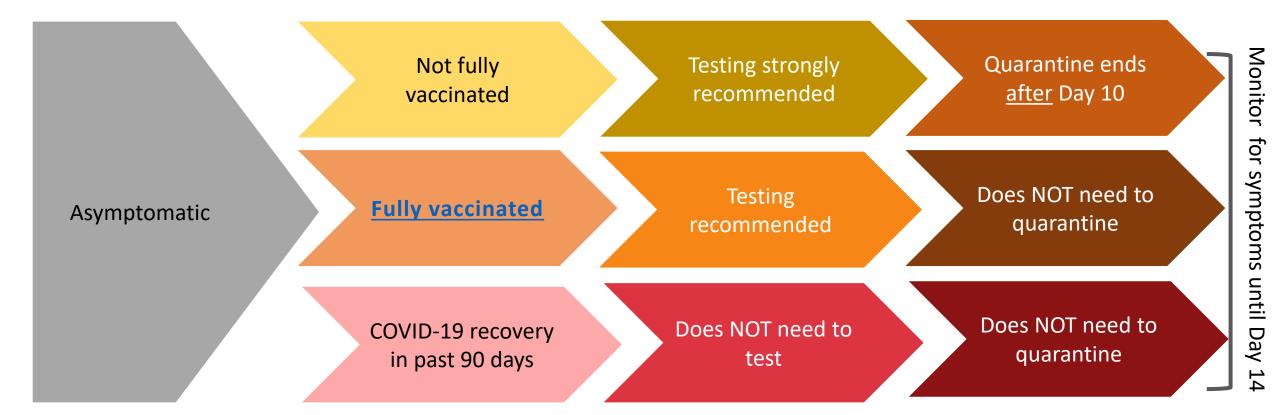
For Exposed Employees*: How long for quarantine?

Symptomatic

Regardless of vaccination status

Consult with medical provider for further evaluation

Follow exclusion guidance per DPH's Decision Pathways for Staff with Symptoms (see page 7)



¹³